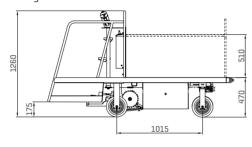
ELECTRIC PLATFORM TRUCK | EPTi / EPTPi Series



: EPTi Series Capacity: 300kg / 500kg

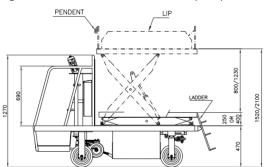
- AC technology
- Perfect for driving in stores & warehouses
- Ideal for transporting non-standard non-palletized loads between locations
- High ground clearance and solid rubber tyres
- Wide ladder steps for order picking in high shelves

- Battery discharge indicator with hour meter
- Double platform for enhanced productivity
- Stepless electronic speed controller
- Cage enclosure



Model : **EPT 5P***i* Capacity: 500kg

EPT 5Pi is an order picker version. The platform has a scissor lift mounted enabling a 2100mm lift from the ground. This enables easy picking of light loads. Ideal for small stores and spare parts warehouses.



Materials and specifications are subject to change without notice

To know more about Maini's comprehensive solutions to simplify material handling and warehousing, write to me at mtrlsmov@maini.com

MAINI BRANCH OFFICES

NORTH REGION : Gurgaon

SOUTH REGION : Bengaluru, Chennai

: Mumbai, Pune, Ahmedabad, Vadodara

PAN INDIA CHANNEL PARTNERS

- Ahmedabad Aurangabad Bengaluru Chandigarh Chennai Cochin
- Coimbatore Faridabad Ghaziabad Goa Gurgaon Hosur Hyderabad
- Indore Jamshedpur Kanpur Kolhapur Kolkata Madurai Mumbai
- Nagpur Nashik Noida Pune Satara Vapi Visakhapatnam

Visit us at www.mainimaterials.com For enquiries please contact:

MAINI MATERIALS MOVEMENT PVT. LTD. Sy. 32, Chandapura, Hosur Road, Bengaluru - 560 099, INDIA. Phone: +91 80 4352 6555 Fax: +91 80 4352 6580



FLOOR TRANSPORTATION



Maini's range of Floor Transportation equipment includes the quintessential Electric Pallet Trucks and Electric Platform trucks, designed to enhance productivity, ensure safety and optimize returns. Streamlined design and small turning radius makes it ideal for operating in narrow passageways. With Maini in your warehouse, you can be rest assured that you can transport your loads just the way you want.

FEATURES



TOTAL OPERATOR COMFORT Ergonomically designed handle for enhanced steering comfort



EASY MAINTENANCE Modular drive unit, hydraulics and electronics ensure easy



RIDER COMFORT Vibration-damped stand-on platform (Available in SP 20i & SP 25*i* only)



QUICK BATTERY CHANGE Standard battery rollers for quick and effortless

replacement



EASE OF OPERATION Ergonomic construction for steering

comfort and easy serviceability



GUARANTEED STABILITY Articulating type steering axle ensures constant road grip



POSITIVE BRAKING SYSTEM Parking brake for added safety

ENGINEERING EXCELLENCE

Easy Operation : Control and operation simplicity

Enhanced Safety : Switch which simultaneously cuts-off power supply to motor and actuates parking brake

Speed Control : In SPi Series, the microprocessor based motor controller gives precise and step – less throttle control

Quick Battery Change : The standard battery rollers facilitate quick and effortless replacements

High Reach : In EPTi Series the ladder steps enable picking of loads from higher shelves

: EPTi is designed to work in confined spaces with smaller turning radius Manoeuverability

TECHNICAL SPECIFICATIONS: SPi SERIES & EPTi SERIES

		ELECTRIC PALLET TRUCK				ELECTRIC PLATFORM TRUCK	
Features	Unit	SP 20i	SP 25 <i>i</i>	SP 36*	SP 50*	EPT 5i	EPT 5Pi
Capacity	kg	2000	2500	3600	5000	500	300
Pump Motor	kW	2.0	2.0	2.0	2.0	NA	NA
Drive Motor	kW	1	1.5	1.5	2.5	1.7	1.7
Max. Travel Speed - Unladen / Laden	km/hr	4 / 4	7.5 / 5.5	5.5 / 4.5	4.5 / 3.5	14 / 10	14 / 10
Gradeability - Unladen / Laden	%	10/5	10/5	10/5	10/3	20 / 15	20 / 15
Max. travel distance on gradient	m	20	20	15	15	NA	NA
Lifting speed - Unladen / Laden	m/s	1.5 / 2	1.9 / 2	2.5 / 4.3	2.5 / 4	NA / NA	NA / NA
Lowering speed - Unladen / Laden	m/s	15 / 5.5	15 / 5.5	22 / 5.8	22/3	NA / NA	NA / NA
Battery capacity	V, Ah	24, 160	24, 244	24, 345	24, 345	12, 210	12, 210
Net weight - Without battery / With battery	kg	465 / 635	450 / 735	580 / 865	690 / 980	200 / 380	420 / 600
Wheels (Solid Rubber)	mm					250x100	250x100

^{*} SP 36 & SP 50 variants are available in DC versions

ELECTRIC PALLET TRUCK | SPi Series



Capacity : 2000kg - 5000kg

Model

Horizontal transport of goods

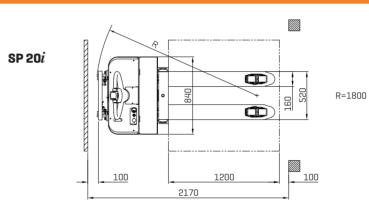
- Ideal for high intensity movement
- Compact design
- Can be used with a dock leveler for container loading

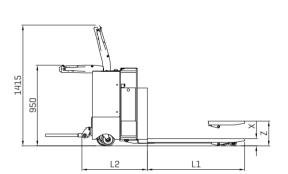
: SPi Series

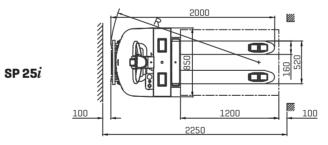
Model	L2	L1	Х	Y
SP 20 <i>i</i>	770	1150	90	205
SP 25 <i>i</i>	790	1150	90	205
SP 36*	790	1220	90	225
SP 50*	790	1220	110	245

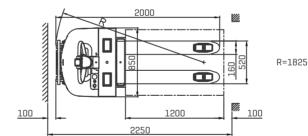
SP 20i / SP 25i / SP 36 / SP 50

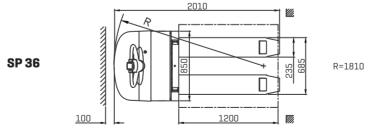
DIMENSIONAL SPECIFICATION: SPi Series

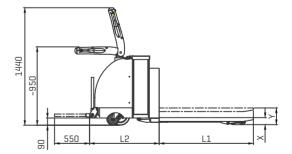


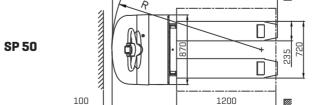












* NO STAND ON PLATFORM FOR SP 36 / SP 50

All dimensions in mm.

R=1810

 $\label{eq:materials} \mbox{ Materials and specifications are subject to change without notice}$